# International Journal of Research in Business Studies and Management

Volume 6, Issue 2, 2019, PP 31-38 ISSN 2394-5923 (Print) & ISSN 2394-5931 (Online)



# Increasing Non-Performing Assets—A Study With Reference to Public Sector Banks

Dr. S. Narasimha Chary<sup>1</sup>, Mohd Fasi<sup>2</sup>

<sup>1</sup>Assistant Professor, University PG college, Department of Commerce and Business Management, Kakatiya University, Warangal Urban.

<sup>2</sup>Research Scholar, Department of Commerce and Business Management, Kakatiya University, Warangal Urban.

\*Corresponding Author: Dr. S. Narasimha Chary, Assistant Professor, University PG college, Department of Commerce and Business Management, Kakatiya University, Warangal Urban

# **ABSTRACT**

Increase in non-performing assets (NPAs) is directly creating its impact on the financial performance of the banks. The high level of NPAs indicates that defaults in repayment continue to increase in large numbers, and this effects the profitability and net worth of banks. This article explains the concept of NPAs and review of literature on NPAs, Select banks performance during 2009-2018 and the current status of public sector banks in terms of the profitability. The contribution of the article is analysis of the impact of NPAs on the performance of public sector banks in general and on the performance of select public sector banks in particular.

**Keywords:** Non-Performing Assets, Gross NPAs, Net NPAs, Public sector banks.

## **INTRODUCTION**

A strong banking sector is important for flourishing economy. The failure of the banking sector may have an adverse impact on other sectors. Therefore, the banking system requires the smooth workflow in its financial operations. Though, this system is delivering the strong base by providing finance to almost all the sectors but it is suffering with a major problem which is known as non-performing asset. It is the major concern of Indian banking system because it is affecting the financial performance of banks. It is effecting to the whole banking system in general and public sector banks in particular. The increase in non-performing assets is directly creating its impact on the financial performance of the banks. The high level of non-performing assets indicates that the defaults are increasing in large number and affecting the profitability and net worth of the banks. The growth of non-performing assets is not only the problem of Indian banking system but it is also one of the major factors in the international market.

The Indian banking system is granting the loans to the agricultural, industrial and service sector for the economic progress but in return not getting its return in time, therefore the loans are being converted into the form of bad loans or non-performing assets. Issuing the loans to its customers is the primary duty of the banks but the recovery option is becoming the major hurdle for most of the Indian banks. The banks are facing many problem at the time of recovering the loan thereby the loan is getting bad loan and banks unable to pursue to these loans. The banking sector in India is in a crisis with the increase in burden of bad loans provisioning and the decline in profitability of commercial sector banks particularly public sector banks. "Bankers are the heart and soul of any business. The economy of the country also mostly depends on the functioning of banking institutions. According to the Reserve Bank of India information the annual growth of Indian bank credit is declining from time to time. It was nearly 30 per cent during the period of 2007. But it reduced to 9.7 per cent in the year 2014-2015. Further, it decreased to 9.4 per cent during the beginning of the financial year 2015-2016. This decline in the credit growth is indicating that the performance of the banks is not smoothly. It is being affected by the nonperforming assets.

# MEANING OF NON-PERFORMING ASSETS

Non-Performing Assets are the assets or loans which are not generating regular income. It means the loans are not repaid by the customers

#### Increasing Non-Performing Assets- A Study With Reference to Public Sector Banks

to the bank as per the scheduled terms. Every bank gives the loans and advances to its customers. If customers or borrowers do not pay the principal or interest amount for a specific period of time then the loan becomes the bad loan. This bad loan in the banking sector is termed as non-performing assets. Reserve Bank of India, has defined the non-performing assets as the term loans on which interest or installment of principal amount or both remain overdue for a period of more than 90 days from the end of a particular quarter. Further, the RBI has issued the guidelines on non-performing assets in the master circular on Income Recognition, Asset Classification, Provisioning and Other Related Matters. According to it, an account can be declared as the non-performing assets on the following circumstances.

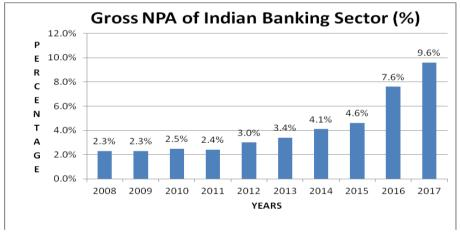
- 1. When an account ceases to generate income or interest for the bank.
- 2. Bank overdraft or cash credit remains overdue continuously for 90 days.
- 3. The bill purchased and/or discounted remains overdue for 90 days.
- 4. The securitization bill remains outstanding for 90 days.

- 5. The derivative transaction remains unpaid for 90 days.
- 6. In case of agricultural loans,
  - a. The principal or interest amount remains overdue for two crops seasons in case of short duration crop loans.
  - b. Or for one crop season in case of long duration crop loans.

In all the above situations, the account of the borrower can be considered as non-performing assets based on the asset classification. In order to learn more about the NPAs, it is important to study the classification of the assets.

#### NON-PERFORMING ASSETS IN INDIA

In recent years the NPAs are increasing in Indian banking system. The gross NPAs were 2.3 per cent in the year 2008 and it increased to 4.6 per cent till 2015. In 2016 it was 7.6 per cent. Further, in the year 2017 it jumped to 9.6 per cent. This increase in NPAs may be due to various reasons, including slow growth in domestic market and drop in prices of commodities in the global markets. In addition, exports of products such as steel, textiles, leather and gems have slowed down.



(Source: Press note given by former RBI Governor, Raghuram Rajan, The Hindu Newspaper)

Figure 1. Gross NPA of Indian Banking Sector

The increase in NPAs is affecting the credit market in the country. This is due to the impact that non-repayment of loans has on the cash flow of banks and the availability of funds with them. Additionally, a rising trend in NPAs may also make banks unwilling to lend. This could be because there are lesser chances of debt recovery due to prevailing market conditions. For example, banks may be unwilling to lend to the steel sector if companies in this sector are making losses and defaulting on current loans.

Therefore, the banking sector has to bring some strong reforms in order to recover the bad loans issued in the market.

There are various legislative mechanisms available in India with banks for debt recovery. The first mechanism was created after the economic reforms in India in the year 1993 and given the name as DRT Act, 1993 (Recovery of Debt Due to Banks and Financial Institutions Act). One more mechanism called SARFAESI Act (Securitisation and Reconstruction of

Financial Assets and Security Interest Act) was created in the year 2002 to resolve the issues non-performing assets. related to mechanism has given some resistance to the banking system but still it is not sufficient to curb the bad loans. There after few more mechanisms were established like Debt Recovery Tribunals, Corporate Debt Restructuring and Strategic Debt Restructuring but still the nonperforming assets are growing all the time. The Reserve Bank of India has to take up this as seriously, otherwise the banking system has to fetch the consequences related to it.

## **REVIEW OF LITERATURE**

To study in detail about the topic we made an attempt to collect the information from the previous researches and relevant studies conducted in the area of impact of non performing assets in banking sectors. The review of literature has been presented in a summarized and precise manner.

Richa Banerjee, Deepak Verma and Dr. Bimal Jaiswal (2018) made the study on NPAs and suggested that banks should focus on bettering the credit recovery policies. They also suggested that the focus is on better strategy formulation and implementation as well.

**Dr.K.SreeLatha Reddy, M.V.Sivaram Naidu** (2017) conducted the study on NPAs and they concluded that there is an increasing trend in GNPA of all the SCBs. The standard assets are declining and the provisions are increasing. This erodes capital structure of the bank they need to be recapitalized. It is also found from the research that NNPA has direct impact on ROA & ROE. The correlation between NNPA and ROE & ROA is perfectly negative. The solution to tackle NPA is not easily found.

Abhani Dhara K (2017) in his study concluded that there is a huge impact of NPA over the profitability of the banking sector. NPA shows the overall performance of banking sector. It is one of the serious problem of the banks now a days. It is always impossible to make the NPA ration to the zero, but it is defiantly possible to reduce the NPA ratio. It only requires proper management, enough precautions and timely follow up of loan repayment from customers.

**Sri Ayan Chakraborty** (2017) conducted the study on effects of NPA on banks profitability. According to the study, Public Sector Banks (PSBs) in India have performed rather poorly over the past 3-4 years. For the most part this has been on account of Non Performing Asset

(NPA) related worries which have so far been brushed under the carpet. The banks should immediately realize the cause of increasing NPAs and minimize the flow of it.

**Dr.Ashok Kumar Gupta and Priyanka Gautam (2017)** in their study found that the level of NPAs both gross and net is increasing trend. They also found that there is a negative relationship between Net profits and NPA of PNB. They viewed it because of mismanagement and wrong choice of client.

Pacha Malyadri, S. Sirisha (2011) has conducted the study related to the regulations of the non-performing assets. They have observed that the banking system in India is recovering some non-performing assets due to the implementations of CAMEL (Capital Adequacy, Asset Quality, Management Soundness, Earning Capacity and Liquidity). They have suggested that the government should formulate bank specific policies to curb the non-performing assets. Further, the government implement these policies through Reserve Bank of India for upliftment of Public Sector Banks.

Mayilsamy, R and Revathi Bala,M (2009) conducted the study on Management of Non Performing Assets (NPAs) in District Central Co-operative Banks (DCCBs) in India. They have emphasised that the report given by the Narasimham Committee Report-1998 is rightly highlighting the issue of non-performing assets. It is one of the economic causes to the nation and it is affecting the nation in terms of decrease in capital and insufficient credit financing.

Lakshmanan, C and Dharmendran, A (2007) studied the impact of Non-Performing Assets (NPAs) on performance variables in Chennai Central Co-operative Bank. They examined performance variables namely, net profit, investment, legal expenses and spread. They observed that the results of NPAs on all the above performance variables were negative and insignificant at 5 percent level in all the equation. They concluded that the effective management of NPAs is essential to strengthen the financial position of the bank.

Avinash V.Raikar (2006) has studied on the issues and problems of co-operative credit institutions. He identified that the major problem of co-operative credit institutions is the high overdues or bad loans as well as low resources of collecting the funds. He concluded that in order to survive the CCIs have to use the modern technologies and try to reduce the burden of overdues.

**S.Sambasiva Rao** (2002) conducted the study on recovery of loans and its mechanism. He suggested that the defaults of bank loans should be treated as criminal offence. Further, the defaulters should be punished severely so that others cannot commit the same error. Finally, he concluded that financial recovery should be made from the possible source in order to recover the loan value.

The Working Committee (1999) of central government has concluded that the non-performing assets are affecting the banking system so adversely. They have suggested that the strong mechanism is required to handle the issue in the serious manner. They have also recommended that the compromising model for the non-performing assets recovery is the most effective mechanism.

RBI stated that the banks have to closely monitor the operations of the bank loans. They have also concluded that the banks have to take severe steps to recover the overdues. It is the responsibility of the bank staff to examine the defaulters and pursue them accordingly. Finally, they have emphasised on the monitoring of large non-performing asset accounts and viewed that it can be reduce through the up-gradation of technology and compromise settlement option of recovery.

From the above literature review it is found that earlier researchers have covered many aspects of impact of non-performing assets in public sector banks but they have not covered on statistical information of gross NPA & Net NPAs. Keeping this in view we have taken up this study.

# SIGNIFICANCE OF THE STUDY

In banking system the role of public sector banks is very significant as it holds nearly 80 per cent of the market share in the form of deposit, loans and advances. It contributes directly to the generation of Gross Domestic Product by mobilizing savings and channelizing investments. But after making all the efforts NPAs became the biggest challenge to the public sector banks. Keeping this in view we have taken up this study.

# **OBJECTIVES OF THE STUDY**

The main purpose of the study is to analyse the impact of increasing NPAs on the performance of Public Sector Banks. The other objectives are as follows:

- 1. To analyze the Gross and Net NPAs of PSBs.
- 2. To assess the trends of NPAs of select PSBs.
- 3. To analyse the impact of NPAs on the performance of PSBs.

# RESEARCH METHODOLOGY

The present study is done on the financial performance of the select public sector banks. The selected banks are Andhra bank, Bank of India, Central Bank of India, Indian Bank, Indian Overseas Bank, IDBI, Punjab National Bank, State Bank of India (Including its associates), Syndicate Bank and UCO Bank. The data is collected from RBI publications, annual reports of bank, journals, official records and other published sources. The collected data is edited, classified, tabulated, analyzed and interpreted. Finally conclusion is drawn based on the study and suggestions are offered.

## LIMITATIONS OF THE STUDY

The following are the limitations of the study:

- 1. The study is limited to the select public sector banks.
- 2. The data is related to last 10 years only.
- 3. As the sample is insignificant to the banking sector, therefore findings cannot be generalised.

# DATA ANALYSIS AND INTERPRETATION

## **Gross NPAs of Select PSBs**

Gross NPA ratio shows the relation between the amount of gross NPAs and advances in terms of percentage. The increase in this ratio is an indication that the bank finances are converting in the form of bad loans. Further, the increase in this ratio will decrease the financial capability of the bank. In the study we have analysed the gross NPA ratio of 10 select public sector banks with the following formula:

Gross NPA (In Percentage) =	Gross NPA x 100
	Gross Advances

2009 2010 2011 2012 2013 2014 2015 2016 2017 Bank 2018 Andhra Bank 0.83 0.86 1.38 2.12 3.71 5.29 5.31 8.39 12.25 17.09 5.39 Bank of India 1.71 3.31 2.64 2.91 2.99 3.15 13.07 13.22 16.58 Central Bank of India 2.67 2.32 1.82 4.83 4.80 6.27 6.09 11.95 17.81 21.48 0.89 0.76 0.99 3.33 Indian Bank 1.94 3.67 4.40 6.66 7.47 7.37 Indian Overseas Bank 4.71 2.71 2.79 8.33 22.39 25.28 2.54 5.49 3.65 17.40 1.38 **IDBI** 1.54 1.79 2.57 3.22 4.90 5.88 10.98 21.25 27.95 4.27 Punjab National Bank 1.77 1.71 1.79 5.25 12.90 12.53 18.38 3.15 6.55 State Bank of India 2.56 2.82 3.12 4.36 4.42 4.96 4.28 6.38 9.11 10.91 Syndicate Bank 1.93 2.43 2.65 2.75 1.99 2.62 3.13 6.70 8.50 11.53

3.73

5.42

4.32

6.76

16.09

17.12

24.64

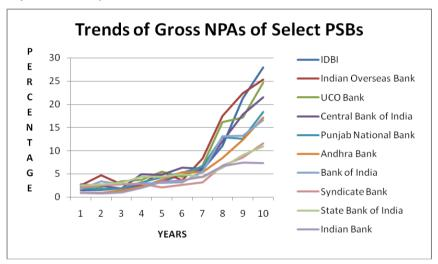
Table 1. Statement Showing Gross NPA ratio of select public sector banks from 2009 to 2018

3.31

(Source: Compiled from secondary data)

2.21

2.15



**Graph.1.** Trend Analysis

## **Interpretation**

UCO Bank

The table 1 and graph 1 shows the trends of the gross NPAs of select public sector banks from 2009 to 2018. On examination of the available data we can say that gross NPAs of all public sector banks are showing an increasing trend. The highest among them is 27.95 per cent of IDBI bank followed by Indian Overseas Bank (25.28), UCO bank (24.64), Central Bank of India (21.48), Punjab National Bank (18.38) etc. The lowest per cent is 7.37 per cent of Indian Bank. Further, the study shows that in the year 2009 the percentages of all the banks are very low and increased very significantly.

In Andhra bank, it was 0.83 per cent in the year 2009 and it increased to 17.09 in 2018. In BOI, it was 1.71 and increased to 16.58. CBI shows 2.67 per cent to 21.48 per cent trend and the gross NPAs of PNB shows 1.77 per cent in the year 2009 to 18.38 per cent in 2018. In IOB, it was 2.54 percent in 2009 and increased to 25.28.

IDBI highlighted the highest increase from 1.38 to 27.95 followed by UCO bank. Syndicate bank, SBI and Indian bank too showing the similar trends but compare to other banks its percentage is lower. It indicates that the bank do not have proper system of managing the finances. It may be due to the wrong selection of borrowers or following the RBI guidelines or the transfer of higher authorities from one branch to another branch from time to time etc...

#### **Net NPAs of Select PSBs**

Net NPA ratio shows the relation between the amount of Net NPAs and advances in terms of percentage. The increase in this ratio is an indication that the bank finances are converting in the form of bad loans. Further, the increase in this ratio will decrease the financial capability of the bank. In the study we have analysed the net NPA ratio of 10 select public sector banks with the following formula:

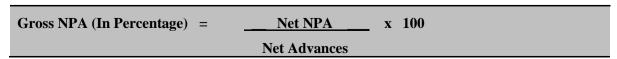
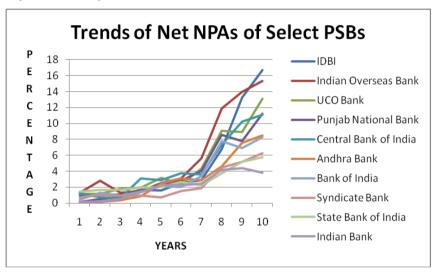


Table 2. Statement Showing Net NPA ratio of select public sector banks from 2009 to 2018

Bank	2009	2010	2011	2012	2013	2014	2015	2016	2017	2018
Andhra Bank	0.18	0.17	0.38	0.90	2.44	3.09	2.92	4.61	7.56	8.48
Bank of India	0.44	1.31	0.91	1.47	2.06	2.00	3.36	7.79	6.90	8.26
Central Bank of India	1.24	0.69	0.65	3.09	2.90	3.75	3.61	7.36	10.20	11.10
Indian Bank	0.18	0.24	0.55	1.39	2.25	2.25	2.49	4.19	4.38	3.81
Indian Overseas Bank	1.33	2.79	1.31	1.52	2.53	3.14	5.64	11.87	13.96	15.33
IDBI	0.92	1.02	1.06	1.61	1.58	2.48	2.88	6.78	13.21	16.69
Punjab National Bank	0.17	0.53	0.84	1.64	2.34	2.83	4.03	8.59	7.80	11.24
State Bank of India	1.47	1.68	1.66	1.98	2.03	2.66	2.22	3.71	5.18	5.73
Syndicate Bank	0.77	1.07	0.97	0.96	0.76	1.56	1.90	4.48	5.21	6.28
UCO Bank	1.18	1.17	1.84	1.96	3.17	2.38	4.30	9.09	8.94	13.10

(Source: Compiled from secondary data)



**Graph.2.** Trend Analysis

# Interpretation

The table 2 and graph 2 shows the trends of the net NPAs of select public sector banks from 2009 to 2018. As per the data of the table the net NPAs of select public sector banks are showing an increasing trend. The highest among them is 16.69 per cent of IDBI bank followed by Indian Overseas Bank (15.33), UCO bank (13.10), , Punjab National Bank (11.24), Central Bank of India (11.10) etc. The lowest per cent is 3.81 per cent of Indian Bank. Further, the study shows that in the year 2009 the percentages of all the banks are very low and increased very significantly.

In Andhra bank, it was 0.18 per cent in the year 2009 and it increased to 8.48 in 2018. In BOI, it was 0.44 and increased to 8.26. CBI shows 1.24 per cent to 11.10 per cent trend and the gross NPAs of PNB shows 0.17 per cent in the year 2009 to 11.24 per cent in 2018. In IOB, it was 1.33 percent in 2009 and increased to 15.33. IDBI highlighted the highest increase from 0.92 to 16.69 followed by UCO bank. Syndicate bank, SBI and Indian bank too showing the

similar trends but compare to other banks its percentage is lower. To conclude the analysis we can say that the increase in net NPAs is very significant in almost all the select banks. Such increase of percentage is responsible for the decline of the funds with the banks for the purpose of lending to the borrowers. As a result the profitability of banks is also declining.

# **Impact of NPAs on the Performance of PSBs:**

Non-performing asset is one of the major barriers to the performance of the public sector banks. It is reflecting the financial performance of public sector banks. The banks are not in the position to grant loans and advances to the new customers due to the impact of non-performing assets. Thus, the PSBs are facing a major challenge of non-performing assets. In order to analyse the impact of non-performing assets of the performance of public sector banks, we have taken all 21 banks operating profit for the financial year 2017-18, provisions made by the bank in that year, gross NPA ratio and profit or loss in the year. The collected data is presented in the table 3.

**Table 3.** Statement showing Bank-wise details of Gross NPAs, Operating Profit, Provision done and Net Profit / Loss as on 31<sup>st</sup> March 2018 (Financial Year 2017-18)

S.No	Bank	Gross NPA	Operating	Provisioning	Net Profit	
		Ratio (%)	Profit	Done	After Provisions	
1	Allahabad Bank	16.0	3438	8113	-4675	
2	Andhra Bank	17.09	5361	8774	-3413	
3	Bank of Baroda	12.30	12006	14437	-2431	
4	Bank of India	16.58	7139	13183	-6044	
5	Bank of Maharashtra	19.50	2191	3337	-1146	
6	Canara Bank	11.80	9548	13770	-4222	
7	Central Bank of India	21.48	2733	7838	-5105	
8	Corporation Bank	17.40	3950	8004	-4054	
9	Dena Bank	22.0	1171	3094	-1923	
10	IDBI Bank Limited	27.95	7905	16142	-8237	
11	Indian Bank	7.37	5001	3742	1259	
12	Indian Overseas Bank	25.28	3629	9929	-6300	
13	Oriental Bank of Commerce	17.60	3703	9575	-5872	
14	Punjab & Sind Bank	11.20	1145	1889	-744	
15	Punjab National Bank	18.38	10294	22577	-12283	
16	State Bank of India	10.91	59511	66058	-6547	
17	Syndicate Bank	11.53	3864	7087	-3223	
18	UCO Bank	24.64	1334	5771	-4437	
19	Union Bank of India	15.70	7540	12787	-5247	
20	United Bank of India	24.10	1025	2479	-1454	
21	Vijaya Bank	6.30	3098	2371	727	
	TOTAL			240957	-85371	

(Amount in ₹Crores)

Sources: RBI (global operations, provisional data for Mar-2018)

# Interpretation

The above data is collected from the official website of RBI. To assess the profitability of the Public Sector Banks the recent year financial data i.e., from 1<sup>st</sup> April 2017 to 31<sup>st</sup> March 2018 is collected. The data reveals the following important aspects.

- 1. All the public sector banks are showing the operating profits at the end of the financial year. But after deducting the provisions, the banks' net profit is showing the negative trend.
- 2. The total operating profit of PSBs is 1,55,586 crores in the year 2017-18. And the total provisions made is 2,40,957 crores which is much higher than the operating profits.
- 3. The PSBs are showing the net loss of 85,371 crores. Thus, the public sector banks are suffering with the losses due to the burden of NPAs.
- 4. State Bank of India had the highest operating profit i.e., 59,511 crores followed by Bank of Baroda and Punjab National Bank but the provisions of the banks are higher than the operating profits. Hence, their balance sheet is showing the net loss.

- 5. Out of 21 Public Sector Banks, 19 banks are showing the net loss whereas only 2 banks are showing the net profit.
- 6. The interesting fact is that the net profit of the two banks namely Indian Bank (1,259 crores) and Vijaya Bank (727 crores) is mainly because of their lower gross NPA ratio. The gross NPA ratio of Indian bank is 7.37 per cent and for vijaya bank it is 6.30 per cent.
- 7. This analysis is the indication for the public sector banks which are suffering with the drawback of non-performing assets and hence requested to take initiative for reducing it.

# **CONCLUSION**

After analysing the select public sector banks gross NPA and net NPA ratios for the period of 10 years and the recent net profits of all public sector banks we can say that the public sector banks are suffering a lot with the performance barrier called "non-performing assets". They are unable to bring back the bad loans or the unproductive loans to the banks. The analysis also indicates that the banks allowing the advances on regular basis but when it comes to

## Increasing Non-Performing Assets- A Study With Reference to Public Sector Banks

the matter of recovering the loan the banks unable to fulfill their duties. It may be due to the lower power in the hands of bank branches, or may be the transfer of higher authorities from one branch to another from time to time, or may be due to the negligence etc., but the overall concept says that non-performing assets are seriously effecting the banking system, which resulting the lower profitability, loss and inconsistency in financial performance of Indian banking system in general and public sector banks in particular.

## RECOMMENDATIONS

The non-performing asset is like termite which eats the whole financial system. If this termite is not controlled, it will be dangerous for the financial system. The government has taken several policy decisions to control the flow of increasing NPAs but these steps have not created desired effect on the rate of NPAs. Here are some suggestions for reducing non-performing assets.

- Proper selection of borrower is one of the primary duties of the bank in order to control the loans to turn into bad loans or nonperforming assets.
- 2. After the sanctioning of the loan, the bank should follow up the borrower regularly.
- Every bank should create one recovery cell to collect the principal amount as well as the interest on loans.
- 4. If the loan is converted into non-performing asset then the bank should publish the name of the defaulter on the local newspaper.
- 5. The RBI should assign more power to the branch managers to recover the NPAs.

# REFERENCES

[1] Richa Banerjee, Deepak Verma and Dr. Bimal Jaiswal, "Non-Performing Assets: A Comparative Study of the Indian Commercial Banks, in International Journal of Social Relevance & Concern, ISSN-2347-9698 Vol 6 Issue 2 February 2018, Page No. 5-21.

- [2] Rajeswari Sengupta and Harsh Vardhan, "Nonperforming assets in Indian Banks: This time it is different", in Indira Gandhi Institute of Development Research, Mumbai, September 2017, Page No: 1-10.
- [3] Dr.K.SreeLatha Reddy, M.V.Sivaram Naidu, "A Comprehensive Study of NPAs of Scheduled Commercial Banks, in IOSR Journal of Business and Management, E-ISSN: 2278-487X, P-ISSN: 2319-7668, August 2017, PP 28-34.
- [4] Abhani Dhara K, Empirical study of impact of NPA over the profitability of leading private sector banks, in International Journal of Applied Research 2017, ISSN Print: 2394-7500, Volume 3 issue 8, Page No: 16-20.
- [5] Sri Ayan Chakraborty, "Effect of NPA on Banks Profitability", in International Journal of Engineering Technology, Management and Applied Sciences, May 2017, Volume 5, Issue 5, ISSN 2349-4476, Page No. 201-210.
- [6] Dr. Biswanath Sukul, "Non Performing Assets (NPAs): A Comparative Analysis of Selected Private Sector Banks", in International Journal of Humanities and Social Science Invention, ISSN (Print): 2319 – 7714, Volume 6 Issue 1, January. 2017, P.47-53
- [7] Dr.Ashok Kumar Gupta and Priyanka Gautam, "Non-Performing Assets (NPAs): A Study of Punjab National Bank", in International Conference on Innovative Research in Science, Technology and Management, ISBN: 978-93-86171-20-7, January 2017, Page No. 306-316.
- [8] S.Sambasiva Rao, "A Primer for NPA Management," IBA Bulletin 24.623-626, 2002
- [9] Avinash V.Raikar, article titled "Co-operative Credit Institutions in India: An Overview", Indian Co-operative Review, Vol.44, No.1, July, 2006, PP.1-20.
- [10] RBI Annual currency report, March 31, 2010, "Management of non-performing assets".
- [11] Pacha Malyadri, S. Sirisha, article titled "A Comparative Study of Non Performing Assets in Indian Banking Industry", International Journal of Economic Practices and Theories, Vol. 1, No. 2, 2011 (October), e-ISSN 2247 7225.

**Citation:** Dr. S. Narasimha Chary, Mohd Fasi, "Increasing Non-Performing Assets— A Study With Reference to Public Sector Banks" International Journal of Research in Business Studies and Management, vol 6, no. 2, 2019, pp. 31-38.

**Copyright:** © 2019 Dr. S. Narasimha Chary, Mohd Fasi, This is an open-access article distributed under the terms of the Creative Commons Attribution License, which permits unrestricted use, distribution, and reproduction in any medium, provided the original author and source are credited.